Product Environmental Profile

PRISMA G WALL MOUNTED ENCLOSURE Up to 630A – IP30

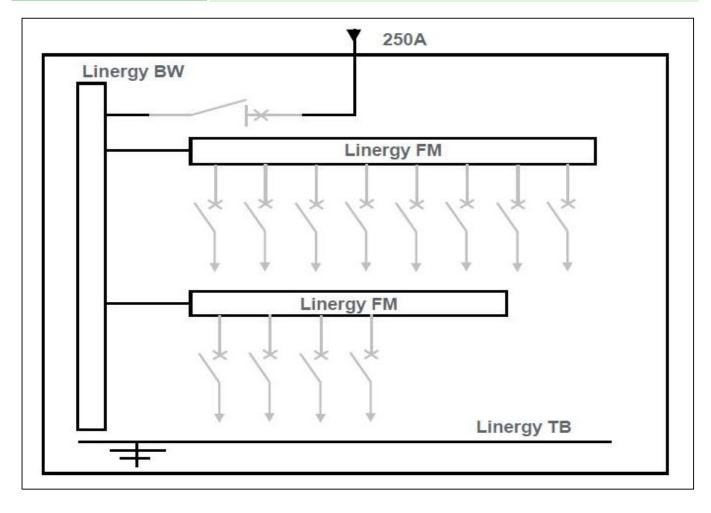






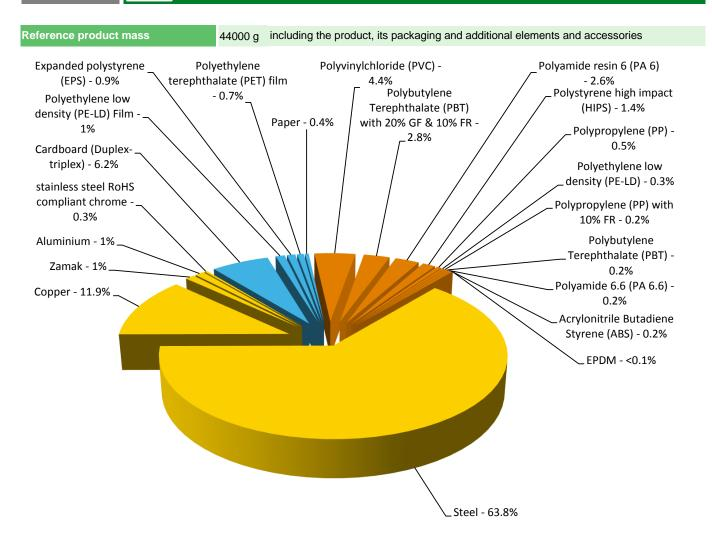
General information

Representative product	PRISMA G WALL MOUNTED ENCLOSURE Up to 630A – IP30 -The Reference Product is an assembly of the following commercial reference items: 08108, 08128, 04060, 04066, 04112, 04004, 04014, 04021, 04239, 04257, 04267, 04265, 04200, 03001, 03030, 03801, 03802, 03204, 03232, 03221.
Description of the product	The Prisma G is an assembled enclosures with busbars. It is designed to integrate and allow the installation of electric devices such as Circuit breakers (MCCB & MCB), Switch disconnectors, Fuse, Busbars for connection as per the customer requirement for a maximum current value of up to 630.
Functional unit	It is an assembled enclosures with busbars. It is to protect persons during 20 years against direct contact with live parts and allow monitoring, control and protection devices in a single enclosure or a cabinet having the following dimensions 1230 x 600 x 250 mm. Continuous current pass through the busbars for the devices to be connected. It can withstand mechanical impacts (IK08 - IEC62262) and the penetration of solid objects and liquids (IP30 - IEC 60529) in accordance with IEC 61439-1 and 2 standards.



Note : Circuit breakers are not included in the analysis

Constituent materials



E Substance assessment

Products of this range are designed in conformity with the requirements of the RoHS directive (European Directive 2011/65/EU of 8 June 2011) and do not contain, or only contain in the authorised proportions, lead, mercury, cadmium, hexavalent chromium or flame retardants (polybrominated biphenyls - PBB, polybrominated diphenyl ethers - PBDE) as mentioned in the Directive

As the products of the range are designed in accordance with the RoHS Directive (European Directive 2002/95/EC of 27 January 2003), they can be incorporated without any restriction in an assembly or an installation subject to this Directive.

Details of ROHS and REACH substances information are available on the Schneider-Electric Green Premium website http://www2.schneider-electric.com/sites/corporate/en/products-services/green-premium/green-premium.page

Additional environmental information

The PRISMA G WALL MOUNTED ENCLOSURE Up to 630A – IP30 presents the following relevent environmental aspects						
Manufacturing	Manufactured at a Schneider Electric production site ISO14001 certified					
	Weight and volume of the packaging optimized, based on the European Union's packaging directive					
Distribution	Packaging weight is 4098.6 g, consisting of Cardboard (67.7%), LDPE Film (11.3%), PSE (9.3%), PET Film (7.5%) and Paper (4.2%)					
	Product distribution optimised by setting up local distribution centres					
Installation	The product does not require special installation procedure and requires little to no energy to install. The disposal of the packaging materials are accounted for during the installation phase (including transport to disposal).					
Use	The product does not require special maintenance operations.					
	End of life optimized to decrease the amount of waste and allow recovery of the product components and materials					
End of life	No special end-of-life treatment required. According to countries' practices this product can enter the usual end-of-life treatment process.					
	Recyclability potential: 84% Based on "ECO'DEEE recyclability and recoverability calculation method" (version V1, 20 Sep. 2008 presented to the French Agency for Environment and Energy Management: ADEME).					

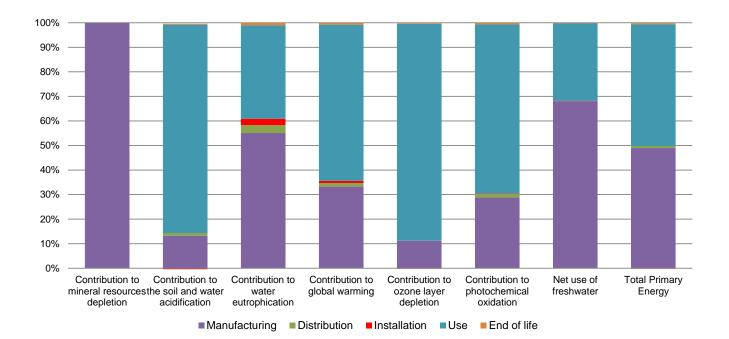
D Environmental impacts

Reference life time	20 years					
Product category	Passive products - continuous operation					
Installation elements	No special components needed					
Use scenario	Product dissipation is 3.53 W, lo	ading rate is 30% and servic	e uptime percentage is 10	0%		
Geographical representativeness	Europe					
Technological representativeness	The Prisma G is an assembled enclosures with busbars. It is designed to integrate and allow the installation of electric devices such as Circuit breakers (MCCB & MCB), Switch disconnectors, Fuse, Busbars for connection as per the customer requirement for a maximum current value of up to 630.					
	Manufacturing Installation Use End of life					
Energy model used	Energy model used: Schneider Electric Alpes - FranceElectricity Mix; AC; consumption mix, at consumer; < 1kV; EU-27Electricity Mix; AC; consumption mix, at consumer; < 1kV; EU-27Electricity Mix; AC; consumption mix, at consumer; < 1kV; EU-27					

Compulsory indicators	Product is a 08128, 0406	VALL MOUNTED F n assembly of the 0, 04066, 04112, 0 1, 03030, 03801, 0	e following cor 4004, 04014, 0	nmercial refe 4021, 04239, (rence items:	08108,	
Impact indicators	Unit	Total	Manufacturing	Distribution	Installation	Use	End of Life
Contribution to mineral resources depletion	kg Sb eq	1.28E-01	1.28E-01	0*	0*	1.66E-05	0*
Contribution to the soil and water acidification	kg SO_2 eq	3.23E+00	4.30E-01	3.82E-02	0*	2.76E+00	1.18E-02
Contribution to water eutrophication	kg PO4 ³⁻ eq	2.72E-01	1.50E-01	8.82E-03	6.96E-03	1.04E-01	2.93E-03
Contribution to global warming	kg $\rm CO_2$ eq	5.74E+02	1.91E+02	8.28E+00	5.06E+00	3.65E+02	4.51E+00
Contribution to ozone layer depletion	kg CFC11 eq	1.00E-04	1.12E-05	1.68E-08	0*	8.87E-05	2.50E-07
Contribution to photochemical oxidation	$kg \ C_2 H_4 \ eq$	1.89E-01	5.47E-02	2.74E-03	2.75E-04	1.31E-01	1.27E-03

SCHN-00116-V01.01-EN - PEP ECOPASSPORT® - PRISMA G WALL MOUNTED ENCLOSURE Up to 630A - IP30

Resources use	Unit	Total	Manufacturing	Distribution	Installation	Use	End of Life
Net use of freshwater	m3	3.01E+00	2.04E+00	7.41E-04	4.33E-03	9.52E-01	4.88E-03
Total Primary Energy	MJ	1.27E+04	6.23E+03	1.11E+02	0*	6.30E+03	5.75E+01



Optional indicators		PRISMA G WALL MOUNTED ENCLOSURE Up to 630A – IP30 - The Reference Product is an assembly of the following commercial reference items: 08108, 08128, 04060, 04066, 04112, 04004, 04014, 04021, 04239, 04257, 04267, 04265, 04200, 03001, 03030, 03801, 03802, 03204, 03232, 03221.					08108,
Impact indicators	Unit	Total	Manufacturing	Distribution	Installation	Use	End of Life
Contribution to fossil resources depletion	MJ	6.28E+03	2.37E+03	1.16E+02	0*	3.76E+03	5.38E+01
Contribution to air pollution	m³	5.98E+04	4.34E+04	3.61E+02	0*	1.57E+04	4.20E+02
Contribution to water pollution	m³	2.62E+04	8.98E+03	1.36E+03	1.03E+02	1.53E+04	4.64E+02
Resources use	Unit	Total	Manufacturing	Distribution	Installation	Use	End of Life
Use of secondary material	kg	1.28E+01	1.28E+01	0*	0*	0*	0*
Total use of renewable primary energy resources	MJ	6.25E+02	9.86E+01	1.56E-01	0*	5.29E+02	6.61E-02
Total use of non-renewable primary energy resources	MJ	1.20E+04	6.13E+03	1.11E+02	0*	5.77E+03	5.74E+01
Use of renewable primary energy excluding renewable primary energy used as raw material	MJ	5.68E+02	4.14E+01	1.56E-01	0*	5.29E+02	6.61E-02
Use of renewable primary energy resources used as raw material	′ MJ	5.72E+01	5.72E+01	0*	0*	0*	0*
Use of non renewable primary energy excluding non renewable primary energy used as raw material	MJ	1.18E+04	5.90E+03	1.11E+02	0*	5.77E+03	5.74E+01
Use of non renewable primary energy resources used as raw material	MJ	2.26E+02	2.26E+02	0*	0*	0*	0*
Use of non renewable secondary fuels	MJ	0.00E+00	0*	0*	0*	0*	0*
Use of renewable secondary fuels	MJ	0.00E+00	0*	0*	0*	0*	0*

Waste categories	Unit	Total	Manufacturing	Distribution	Installation	Use	End of Life
Hazardous waste disposed	kg	7.39E+02	6.91E+02	0*	0*	0*	4.74E+01
Non hazardous waste disposed	kg	1.40E+03	3.62E+01	2.94E-01	0*	1.37E+03	1.82E-01
Radioactive waste disposed	kg	1.14E+00	2.61E-02	2.10E-04	0*	1.11E+00	2.81E-04
Other environmental information	Unit	Total	Manufacturing	Distribution	Installation	Use	End of Life
Materials for recycling	kg	3.91E+01	5.01E+00	0*	0*	0*	3.41E+01
Components for reuse	kg	0.00E+00	0*	0*	0*	0*	0*
Materials for energy recovery	kg	1.43E+00	4.04E-02	0*	1.15E+00	0*	2.38E-01
Exported Energy	MJ	9.75E-02	0*	0*	9.75E-02	0*	0*

* represents less than 0.01% of the total life cycle of the reference flow

Life cycle assessment performed with EIME version EIME v5.5, database version 2015-04.

The use phase is the life cycle phase which has the greatest impact on the majority of environmental indicators (based on compulsory indicators).

Please note that the values given above are only valid within the context specified and cannot be used directly to draw up the environmental assessment of an installation.

Registration N°	SCHN-00116-V01.01-EN	Drafting rules	PCR-ed3-EN-2015 04 02				
Verifier accreditation N°	VH25	Supplemented by	PSR-0005-ed2-EN-2016 03 29				
Date of issue	11/2016	Information and reference documents	www.pep-ecopassport.org				
		Validity period	5 years				
Independent verification of	Independent verification of the declaration and data, in compliance with ISO 14025 : 2010						
Internal	External X						
The PCR review was conducted by a panel of experts chaired by Philippe Osset (SOLINNEN).							
The elements of the present PEP cannot be compared with elements from another program.							
Document in compliance with ISO 14025 : 2010 « Environmental labels and declarations. Type III environmental declarations »							
Environmental data in alignment with EN 15804 : 2012 + A1 : 2013							

Schneider Electric Industries SAS

Country Customer Care Center:

http://www2.schneider-electric.com/sites/corporate/en/support/operations/local-operations/local-operations.page

35, rue Joseph Monier CS 30323 F- 92506 Rueil Malmaison Cedex RCS Nanterre 954 503 439 Capital social 896 313 776 €

www.schneider-electric.com

SCHN-00116-V01.01-EN

Published by Schneider Electric © 2015 - Schneider Electric – All rights reserved

11/2016