

Product Environmental Profile

BMXNOC0401 M340 Converged 4-port Ethernet Module







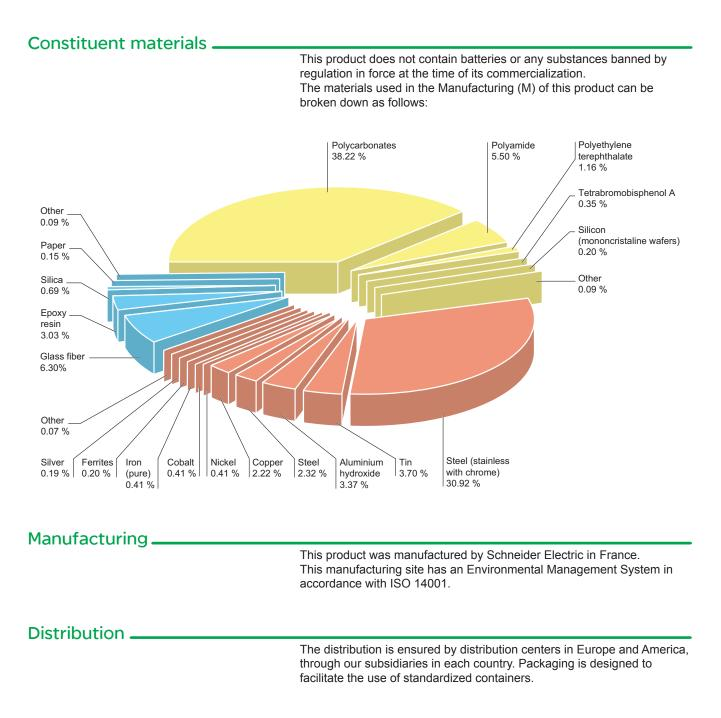


Product Environmental Profile - PEP

Product Overview _

M340 Converged 4 port Ethernet Module Following are the commercial reference numbers of Product represented by this Environmental Profile: BMXNOC0401.

This product has been designed using ECO-Design principles to assure it meets requirements while reducing its environmental impact over its life cycle.



Product Environmental Profile - PEP

The environmental impacts resulting from the product's life cycle where calculated by Environmental Information and Management Explorer (EIME) software for a product use life of 10 years. They take into account of the Manufacturing (M), Distribution (D), and Usage (U) phases.

Presentation of the environmental impacts

Environmental indicators	Unit	BMXNOC0401 (1.000 unit)			
		S = M + D + U	м	D	U
Raw Material Depletion	Y-1	7.47 10 ⁻¹⁴	7.27 10 ⁻¹⁴	3.89 10 ⁻¹⁹	1.97 10 ⁻¹⁵
Energy Depletion	MJ	2.25 10 ³	2.52 10 ²	2.80 10 ⁻¹	2.00 10 ³
Water depletion	dm ³	4.36 10 ²	1.42 10 ²	2.70 10-2	2.94 10 ²
Global Warming	g≈CO ₂	1.26 10⁵	1.58 10 ⁴	24.4	1.10 10⁵
Ozone Depletion	g≈CFC-11	1.32 10 ⁻²	1.92 10 ⁻³	1.60 10-5	1.13 10 ⁻²
Air Toxicity	m ³	2.41 10 ⁷	3.44 10 ⁶	9.01 10 ³	2.07 10 ⁷
Photochemical Ozone Creation	g≈C ₂ H ₄	47.6	9.80	3.04 10-2	37.7
Air acidification	g≈H ⁺	19.7	2.76	5.78 10 ⁻³	16.9
Water Toxicity	dm ³	2.61 10⁴	3.50 10 ³	2.79	2.26 10⁴
Water Eutrophication	g≈PO ₄	2.69	2.30	4.09 10-4	3.84 10 ⁻¹
Hazardous waste production	kg	1.77	2.63 10 ⁻¹	8.63 10-6	1.50

Product Environmental Profile - PEP

System approach	
	As the product of the range are designed in accordance with the RoHS Directive (European Directive 2002/95/EC of 27 January 2003), they can be incorporated without any restriction within an assembly or an installation submitted to this Directive.
Classer	N.B.: please note that the environmental impacts of the product depend on the use and installation conditions of the product. Impacts values given above are only valid within the context specified and cannot be directly used to draw up the environmental assessment of the installation.
Glossary	
Raw Material Depletion (RMD)	This indicator quantifies the consumption of raw materials during the life cycle of the product. It is expressed as the fraction of natural resources that disappear each year, with respect to all the annual reserves of the material.
Energy Depletion (ED)	This indicator gives the quantity of energy consumed, whether it be from fossil, hydroelectric, nuclear or other sources. This indicator takes into account the energy from the material produced during combustion. It is expressed in MJ.
Water Depletion (WD)	This indicator calculates the volume of water consumed, including drinking water and water from industrial sources. It is expressed in dm ³ .
Global Warming (GW)	The global warming of the planet is the result of the increase in the greenhouse effect due to the sunlight reflected by the earth's surface being absorbed by certain gases known as "greenhouse-effect" gases. The effect is quantified in gram equivalent of CO_2 .
Ozone Depletion (OD)	This indicator defines the contribution to the phenomenon of the disappearance of the stratospheric ozone layer due to the emission of certain specific gases. The effect is expressed in gram equivalent of CFC-11.
Photochemical Ozone Creation (POC)	This indicator quantifies the contribution to the "smog" phenomenon (the photochemical oxidation of certain gases which generates ozone) and is expressed in gram equivalent of ethylene (C_2H_4) .
Air Acidification (AA)	The acid substances present in the atmosphere are carried by rain. A high level of acidity in the rain can cause damage to forests. The contribution of acidification is calculated using the acidification potentials of the substances concerned and is expressed in mode equivalent of H^+ .
Hazardous Waste Production (HWP)	This indicator calculates the quantity of specially treated waste created during all the life cycle phases (manufacturing, distribution and utilization). For example, special industrial waste in the manufacturing phase, waste associated with the production of electrical power, etc. It is expressed in kg.



We are committed to safeguarding our planet by "Combining innovation and continuous improvement to meet the new environmental challenges".

Schneider Electric Industries SAS 35, rue Joseph Monier CS30323 F - 92506 Rueil Malmaison Cedex

RCS Nanterre 954 503 439 Capital social 896 313 776 € www.schneider-electric.com This document is based on ISO 14020 which relates to the general principles of environmental declarations and the ISO 14025 technical report relating to type III environmental declarations. Product Environmental Profiles Drafting Guide version 12.

Published by: Schneider Electric