SIEMENS

Data sheet 3RV2021-4FA10



Circuit breaker size S0 for motor protection, CLASS 10 A-release 34...40 A N-release 480 A screw terminal Standard switching capacity

SIRIUS product brand name product designation Circuit breaker design of the product For motor protection product type designation 3RV2 General technical data S0 size of the circuit-breaker size of contactor can be combined company-specific S00, S0 product extension auxiliary switch Yes power loss [W] for rated value of the current • at AC in hot operating state 16.25 W 5.4 W • at AC in hot operating state per pole 690 V insulation voltage with degree of pollution 3 at AC rated 6 kV surge voltage resistance rated value shock resistance according to IEC 60068-2-27 25g / 11 ms mechanical service life (operating cycles) 100 000 • of the main contacts typical · of auxiliary contacts typical 100 000 electrical endurance (operating cycles) typical 100 000 type of protection according to ATEX directive Ex II (2) GD 2014/34/EU certificate of suitability according to ATEX directive **DMT 02 ATEX F 001** 2014/34/FU reference code according to IEC 81346-2 10/01/2009 **Substance Prohibitance (Date) Ambient conditions** installation altitude at height above sea level maximum 2 000 m ambient temperature -20 ... +40 °C · during operation -50 ... +80 °C during storage during transport -50 ... +80 °C relative humidity during operation 10 ... 95 % Main circuit number of poles for main current circuit adjustable current response value current of the 34 ... 40 A current-dependent overload release operating voltage rated value 20 ... 690 V 690 V • at AC-3 rated value maximum operating frequency rated value 50 ... 60 Hz operational current rated value 40 A operational current

 at AC-3 at 400 V rated value 	40 A
operating power	
• at AC-3	
— at 230 V rated value	11 kW
— at 400 V rated value	18.5 kW
— at 500 V rated value	22 kW
— at 690 V rated value	39 kW
operating frequency	
at AC-3 maximum	15 1/h
Auxiliary circuit	
	0
number of NC contacts for auxiliary contacts	0
number of NO contacts for auxiliary contacts	0
number of CO contacts for auxiliary contacts	0
Protective and monitoring functions	
product function	
 ground fault detection 	No
 phase failure detection 	Yes
trip class	CLASS 10
design of the overload release	thermal
maximum short-circuit current breaking capacity (Icu)	
 at AC at 240 V rated value 	100 kA
 at AC at 400 V rated value 	20 kA
 at AC at 500 V rated value 	6 kA
 at AC at 690 V rated value 	3 kA
operating short-circuit current breaking capacity (lcs)	
at AC	
 at 240 V rated value 	100 kA
 at 400 V rated value 	10 kA
 at 500 V rated value 	3 kA
at 690 V rated value	2 kA
response value current of instantaneous short-circuit trip	480 A
unit	
III /CCA notings	
UL/CSA ratings	
full-load current (FLA) for 3-phase AC motor • at 480 V rated value	40 A
full-load current (FLA) for 3-phase AC motor	40 A 40 A
full-load current (FLA) for 3-phase AC motor • at 480 V rated value • at 600 V rated value	
full-load current (FLA) for 3-phase AC motor • at 480 V rated value • at 600 V rated value yielded mechanical performance [hp]	
full-load current (FLA) for 3-phase AC motor • at 480 V rated value • at 600 V rated value	40 A
full-load current (FLA) for 3-phase AC motor • at 480 V rated value • at 600 V rated value yielded mechanical performance [hp] • for single-phase AC motor — at 110/120 V rated value	40 A 3 hp
full-load current (FLA) for 3-phase AC motor • at 480 V rated value • at 600 V rated value yielded mechanical performance [hp] • for single-phase AC motor — at 110/120 V rated value — at 230 V rated value	40 A
full-load current (FLA) for 3-phase AC motor • at 480 V rated value • at 600 V rated value yielded mechanical performance [hp] • for single-phase AC motor — at 110/120 V rated value	40 A 3 hp 7.5 hp
full-load current (FLA) for 3-phase AC motor • at 480 V rated value • at 600 V rated value yielded mechanical performance [hp] • for single-phase AC motor — at 110/120 V rated value — at 230 V rated value • for 3-phase AC motor — at 200/208 V rated value	40 A 3 hp 7.5 hp 10 hp
full-load current (FLA) for 3-phase AC motor • at 480 V rated value • at 600 V rated value yielded mechanical performance [hp] • for single-phase AC motor — at 110/120 V rated value — at 230 V rated value • for 3-phase AC motor — at 200/208 V rated value — at 220/230 V rated value	40 A 3 hp 7.5 hp 10 hp 10 hp
full-load current (FLA) for 3-phase AC motor • at 480 V rated value • at 600 V rated value yielded mechanical performance [hp] • for single-phase AC motor — at 110/120 V rated value — at 230 V rated value • for 3-phase AC motor — at 200/208 V rated value — at 220/230 V rated value — at 460/480 V rated value	40 A 3 hp 7.5 hp 10 hp
full-load current (FLA) for 3-phase AC motor • at 480 V rated value • at 600 V rated value yielded mechanical performance [hp] • for single-phase AC motor — at 110/120 V rated value — at 230 V rated value • for 3-phase AC motor — at 200/208 V rated value — at 220/230 V rated value — at 460/480 V rated value Short-circuit protection	40 A 3 hp 7.5 hp 10 hp 10 hp 30 hp
full-load current (FLA) for 3-phase AC motor • at 480 V rated value • at 600 V rated value yielded mechanical performance [hp] • for single-phase AC motor — at 110/120 V rated value — at 230 V rated value • for 3-phase AC motor — at 200/208 V rated value — at 220/230 V rated value — at 460/480 V rated value Short-circuit protection product function short circuit protection	40 A 3 hp 7.5 hp 10 hp 10 hp 30 hp
full-load current (FLA) for 3-phase AC motor • at 480 V rated value • at 600 V rated value yielded mechanical performance [hp] • for single-phase AC motor — at 110/120 V rated value — at 230 V rated value • for 3-phase AC motor — at 200/208 V rated value — at 220/230 V rated value — at 460/480 V rated value Short-circuit protection product function short circuit protection design of the short-circuit trip	40 A 3 hp 7.5 hp 10 hp 10 hp 30 hp
full-load current (FLA) for 3-phase AC motor • at 480 V rated value • at 600 V rated value yielded mechanical performance [hp] • for single-phase AC motor — at 110/120 V rated value — at 230 V rated value • for 3-phase AC motor — at 200/208 V rated value — at 220/230 V rated value — at 460/480 V rated value Short-circuit protection product function short circuit protection design of the short-circuit trip design of the fuse link for IT network for short-circuit	40 A 3 hp 7.5 hp 10 hp 10 hp 30 hp
full-load current (FLA) for 3-phase AC motor • at 480 V rated value • at 600 V rated value yielded mechanical performance [hp] • for single-phase AC motor — at 110/120 V rated value — at 230 V rated value • for 3-phase AC motor — at 200/208 V rated value — at 220/230 V rated value — at 460/480 V rated value Short-circuit protection product function short circuit protection design of the short-circuit trip design of the fuse link for IT network for short-circuit protection of the main circuit	3 hp 7.5 hp 10 hp 10 hp 30 hp Yes magnetic
full-load current (FLA) for 3-phase AC motor • at 480 V rated value • at 600 V rated value yielded mechanical performance [hp] • for single-phase AC motor — at 110/120 V rated value — at 230 V rated value • for 3-phase AC motor — at 200/208 V rated value — at 220/230 V rated value — at 460/480 V rated value Short-circuit protection product function short circuit protection design of the short-circuit trip design of the fuse link for IT network for short-circuit protection of the main circuit • at 400 V	40 A 3 hp 7.5 hp 10 hp 10 hp 30 hp Yes magnetic gG 63 A
full-load current (FLA) for 3-phase AC motor • at 480 V rated value • at 600 V rated value yielded mechanical performance [hp] • for single-phase AC motor — at 110/120 V rated value — at 230 V rated value • for 3-phase AC motor — at 200/208 V rated value — at 220/230 V rated value — at 460/480 V rated value Short-circuit protection product function short circuit protection design of the short-circuit trip design of the fuse link for IT network for short-circuit protection of the main circuit • at 400 V • at 500 V	40 A 3 hp 7.5 hp 10 hp 10 hp 30 hp Yes magnetic gG 63 A gG 63 A
full-load current (FLA) for 3-phase AC motor • at 480 V rated value • at 600 V rated value yielded mechanical performance [hp] • for single-phase AC motor — at 110/120 V rated value — at 230 V rated value • for 3-phase AC motor — at 200/208 V rated value — at 220/230 V rated value — at 460/480 V rated value Short-circuit protection product function short circuit protection design of the short-circuit trip design of the fuse link for IT network for short-circuit protection of the main circuit • at 400 V • at 500 V • at 690 V	40 A 3 hp 7.5 hp 10 hp 10 hp 30 hp Yes magnetic gG 63 A
full-load current (FLA) for 3-phase AC motor • at 480 V rated value • at 600 V rated value yielded mechanical performance [hp] • for single-phase AC motor — at 110/120 V rated value — at 230 V rated value • for 3-phase AC motor — at 200/208 V rated value — at 220/230 V rated value — at 460/480 V rated value Short-circuit protection product function short circuit protection design of the short-circuit trip design of the fuse link for IT network for short-circuit protection of the main circuit • at 400 V • at 500 V • at 690 V Installation/ mounting/ dimensions	40 A 3 hp 7.5 hp 10 hp 10 hp 30 hp Yes magnetic gG 63 A gG 63 A gG 63 A gG 63 A
full-load current (FLA) for 3-phase AC motor • at 480 V rated value • at 600 V rated value yielded mechanical performance [hp] • for single-phase AC motor — at 110/120 V rated value — at 230 V rated value • for 3-phase AC motor — at 200/208 V rated value — at 220/230 V rated value — at 460/480 V rated value Short-circuit protection product function short circuit protection design of the short-circuit trip design of the fuse link for IT network for short-circuit protection of the main circuit • at 400 V • at 500 V • at 690 V Installation/ mounting/ dimensions mounting position	40 A 3 hp 7.5 hp 10 hp 10 hp 30 hp Yes magnetic gG 63 A gG 63 A gG 63 A gG 63 A
full-load current (FLA) for 3-phase AC motor • at 480 V rated value • at 600 V rated value yielded mechanical performance [hp] • for single-phase AC motor — at 110/120 V rated value — at 230 V rated value • for 3-phase AC motor — at 200/208 V rated value — at 220/230 V rated value — at 460/480 V rated value Short-circuit protection product function short circuit protection design of the short-circuit trip design of the fuse link for IT network for short-circuit protection of the main circuit • at 400 V • at 500 V • at 690 V Installation/ mounting/ dimensions	40 A 3 hp 7.5 hp 10 hp 10 hp 30 hp Yes magnetic gG 63 A gG 63 A gG 63 A gG 63 A
full-load current (FLA) for 3-phase AC motor • at 480 V rated value • at 600 V rated value yielded mechanical performance [hp] • for single-phase AC motor — at 110/120 V rated value — at 230 V rated value • for 3-phase AC motor — at 200/208 V rated value — at 220/230 V rated value — at 460/480 V rated value Short-circuit protection product function short circuit protection design of the short-circuit trip design of the fuse link for IT network for short-circuit protection of the main circuit • at 400 V • at 500 V • at 690 V Installation/ mounting/ dimensions mounting position	40 A 3 hp 7.5 hp 10 hp 10 hp 30 hp Yes magnetic gG 63 A
full-load current (FLA) for 3-phase AC motor • at 480 V rated value • at 600 V rated value yielded mechanical performance [hp] • for single-phase AC motor — at 110/120 V rated value — at 230 V rated value • for 3-phase AC motor — at 200/208 V rated value — at 220/230 V rated value — at 460/480 V rated value Short-circuit protection product function short circuit protection design of the short-circuit trip design of the fuse link for IT network for short-circuit protection of the main circuit • at 400 V • at 500 V • at 690 V Installation/ mounting/ dimensions mounting position fastening method	3 hp 7.5 hp 10 hp 10 hp 30 hp Yes magnetic gG 63 A
full-load current (FLA) for 3-phase AC motor • at 480 V rated value • at 600 V rated value yielded mechanical performance [hp] • for single-phase AC motor — at 110/120 V rated value — at 230 V rated value • for 3-phase AC motor — at 200/208 V rated value — at 220/230 V rated value — at 460/480 V rated value Short-circuit protection product function short circuit protection design of the short-circuit trip design of the fuse link for IT network for short-circuit protection of the main circuit • at 400 V • at 500 V • at 690 V Installation/ mounting/ dimensions mounting position fastening method height	3 hp 7.5 hp 10 hp 10 hp 30 hp Yes magnetic gG 63 A
full-load current (FLA) for 3-phase AC motor • at 480 V rated value • at 600 V rated value yielded mechanical performance [hp] • for single-phase AC motor — at 110/120 V rated value — at 230 V rated value • for 3-phase AC motor — at 200/208 V rated value — at 220/230 V rated value — at 460/480 V rated value Short-circuit protection product function short circuit protection design of the short-circuit trip design of the fuse link for IT network for short-circuit protection of the main circuit • at 400 V • at 500 V • at 690 V Installation/ mounting/ dimensions mounting position fastening method height width	3 hp 7.5 hp 10 hp 10 hp 30 hp Yes magnetic gG 63 A
full-load current (FLA) for 3-phase AC motor • at 480 V rated value • at 600 V rated value yielded mechanical performance [hp] • for single-phase AC motor — at 110/120 V rated value — at 230 V rated value • for 3-phase AC motor — at 200/208 V rated value — at 220/230 V rated value — at 460/480 V rated value Short-circuit protection product function short circuit protection design of the short-circuit trip design of the fuse link for IT network for short-circuit protection of the main circuit • at 400 V • at 500 V • at 690 V Installation/ mounting/ dimensions mounting position fastening method height width depth	3 hp 7.5 hp 10 hp 10 hp 30 hp Yes magnetic gG 63 A
full-load current (FLA) for 3-phase AC motor • at 480 V rated value • at 600 V rated value yielded mechanical performance [hp] • for single-phase AC motor — at 110/120 V rated value — at 230 V rated value • for 3-phase AC motor — at 200/208 V rated value — at 220/230 V rated value — at 460/480 V rated value Short-circuit protection product function short circuit protection design of the short-circuit trip design of the fuse link for IT network for short-circuit protection of the main circuit • at 400 V • at 500 V • at 690 V Installation/ mounting/ dimensions mounting position fastening method height width depth required spacing	3 hp 7.5 hp 10 hp 10 hp 30 hp Yes magnetic gG 63 A grow and snap-on mounting onto 35 mm DIN rail according to DIN EN 60715 97 mm 45 mm 97 mm
full-load current (FLA) for 3-phase AC motor • at 480 V rated value • at 600 V rated value yielded mechanical performance [hp] • for single-phase AC motor — at 110/120 V rated value — at 230 V rated value • for 3-phase AC motor — at 200/208 V rated value — at 220/230 V rated value — at 460/480 V rated value Short-circuit protection product function short circuit protection design of the short-circuit trip design of the fuse link for IT network for short-circuit protection of the main circuit • at 400 V • at 500 V • at 690 V Installation/ mounting/ dimensions mounting position fastening method height width depth required spacing • with side-by-side mounting at the side	3 hp 7.5 hp 10 hp 10 hp 30 hp Yes magnetic gG 63 A grow and snap-on mounting onto 35 mm DIN rail according to DIN EN 60715 97 mm 45 mm 97 mm

— upwards	30 mm	
— at the side	9 mm	
• for live parts at 400 V	o min	
— downwards	30 mm	
— upwards	30 mm	
— at the side	9 mm	
• for grounded parts at 500 V	3 111111	
— downwards	30 mm	
— upwards	30 mm	
— at the side	9 mm	
• for live parts at 500 V	3 111111	
— downwards	30 mm	
— upwards	30 mm	
— at the side	9 mm	
	3 111111	
• for grounded parts at 690 V	70 mm	
— downwards— upwards	70 mm	
•		
— backwards	0 mm	
— at the side	30 mm	
— forwards	0 mm	
• for live parts at 690 V	70 mm	
— downwards	70 mm	
— upwards	70 mm	
— backwards	0 mm	
— at the side	30 mm	
— forwards	0 mm	
Connections/ Terminals		
type of electrical connection		
for main current circuit	screw-type terminals	
arrangement of electrical connectors for main current circuit	Top and bottom	
type of connectable conductor cross-sections		
 for main contacts 		
— solid or stranded	2x (1 2.5 mm²), 2x (2.5 10 mm²)	
 finely stranded with core end processing 	2x (1 2.5 mm²), 2x (2.5 6 mm²), 1x 10 mm²	
 at AWG cables for main contacts 	2x (16 12), 2x (14 8)	
tightening torque		
 for main contacts with screw-type terminals 	2 2.5 N·m	
design of screwdriver shaft	Diameter 5 to 6 mm	
size of the screwdriver tip	Pozidriv size 2	
design of the thread of the connection screw		
 for main contacts 	M4	
Safety related data		
B10 value		
 with high demand rate according to SN 31920 	5 000	
proportion of dangerous failures		
 with low demand rate according to SN 31920 	50 %	
 with high demand rate according to SN 31920 	50 %	
failure rate [FIT]		
 with low demand rate according to SN 31920 	50 FIT	
T1 value for proof test interval or service life according to IEC 61508	10 a	
protection class IP on the front according to IEC 60529	IP20	
touch protection on the front according to IEC 60529 display version for switching status	finger-safe, for vertical contact from the front Handle	
Certificates/ approvals		
General Product Approval		For use in hazard- ous locations



Confirmation



FA



For use in hazardous locations

Declaration of Conformity

Test Certificates

<u>KC</u>

Marine / Shipping







Type Test Certificates/Test Report

Special Test Certificate



Marine / Shipping











Confirmation

other

other

Railway



Confirmation

Vibration and Shock

Further information

Siemens has decided to exit the Russian market (see here).

https://press.siemens.com/global/en/pressrelease/siemens-wind-down-russian-business

Siemens is working on the renewal of the current EAC certificates.

Please contact your local Siemens office on the status of validity of the EAC certification if you intend to import or offer to supply these products to an EAC relevant market (other than the sanctioned EAEU member states Russia or Belarus).

Information on the packaging

https://support.industry.siemens.com/cs/ww/en/view/109813875

Information- and Downloadcenter (Catalogs, Brochures,...)

https://www.siemens.com/ic10

Industry Mall (Online ordering system)

https://mall.industry.siemens.com/mall/en/en/Catalog/product?mlfb=3RV2021-4FA10

Cax online generator

http://support.automation.siemens.com/WW/CAXorder/default.aspx?lang=en&mlfb=3RV2021-4FA10

 ${\bf Service \& Support~(Manuals,~Certificates,~Characteristics,~FAQs,...)}$

https://support.industry.siemens.com/cs/ww/en/ps/3RV2021-4FA10

Image database (product images, 2D dimension drawings, 3D models, device circuit diagrams, EPLAN macros, ...)

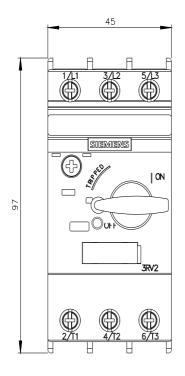
http://www.automation.siemens.com/bilddb/cax_de.aspx?mlfb=3RV2021-4FA10&lang=en

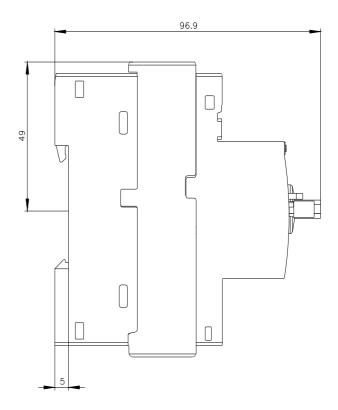
Characteristic: Tripping characteristics, I2t, Let-through current

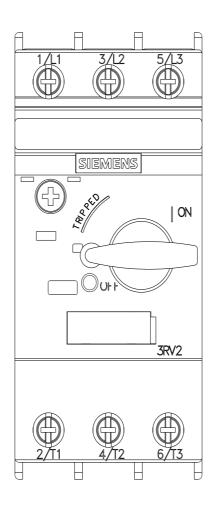
https://support.industry.siemens.com/cs/ww/en/ps/3RV2021-4FA10/char

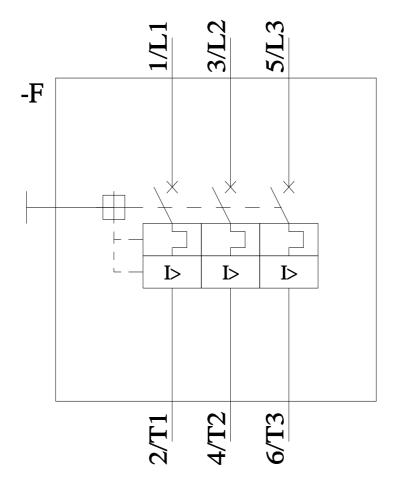
Further characteristics (e.g. electrical endurance, switching frequency)

http://www.automation.siemens.com/bilddb/index.aspx?view=Search&mlfb=3RV2021-4FA10&objecttype=14&gridview=view1









last modified: 11/21/2022 🖸