SIEMENS

Data sheet 5SY6206-7



Miniature circuit breaker 400 V 6kA, 2-pole, C, 6 A, D=70 mm

Model	
product brand name	SENTRON
product designation	Miniature circuit breaker
General technical data	
number of poles	2
design of pole	2P
tripping characteristic class	C
mechanical service life (operating cycles) typical	10 000
overvoltage category	III
degree of pollution	3
Voltage	
type of voltage of the operating voltage	AC
insulation voltage (Ui)	
 with single-phase operation at AC rated value 	440 V
 with multi-phase operation at AC rated value 	440 V
supply voltage with single-phase operation at AC rated value	230 V
Supply voltage	
supply voltage	
 at AC rated value 	400 V
 at DC rated value 	60 V
value range of the supply voltage frequency	50/60 Hz
operating voltage at DC rated value maximum	72 V
Protection class	
protection class IP	IP20, with connected conductors
Switching capacity	
switching capacity current	
 at DC according to IEC 60947-2 rated value 	15 kA
 according to EN 60898 rated value 	6 kA
 according to IEC 60947-2 rated value 	30 kA
energy limitation class	3
Dissipation	
power loss [W] for rated value of the current at AC in hot operating state per pole	1.6 W
suitability for operation	Mechanical engineering / industry
Product details	
product component	
 combined terminal top 	Yes
 combined terminal bottom 	Yes
 neutral conductor switching 	No

product feature • properties for main switches in accordance with EN Yes 60204-1 Yes • halogen-free • sealable Yes • silicon-free Yes product extension installable supplementary devices Yes Short circuit short-circuit current breaking capacity (Icn) 5 kA • at AC according to UL 1077 and CSA C22.2 No.235 connectable conductor cross-section solid 0.75 mm² • minimum maximum 35 mm² connectable conductor cross-section stranded 0.75 mm² • minimum 35 mm² connectable conductor cross-section finely stranded with core end processing 0.75 mm² minimum • maximum 25 mm² AWG number as coded connectable conductor cross section 18 • minimum • maximum 4 tightening torque [lbf·in] with screw-type terminals • minimum 22 lbf·in maximum 31 lbf·in tightening torque with screw-type terminals • minimum 2.5 N·m maximum 3.5 N·m position of power supply cord Any Mechanical Design 90 mm height 36 mm width depth 76 mm installation depth 70 mm number of modular width units fastening method Quick assembly system mounting position any net weight 296 g **Environmental conditions** influence of the surrounding temperature max. 95% to 55°C, max. 55% to 70°C, max. 35% to 75°C IEC / EN 60898-1, IEC / EN 60947-2 / UL1077 standard vibration resistance according to IEC 60068-2-6 ±1mm at 5 to 25Hz; 50m/s2 at 25 to 150Hz ambient temperature during operation -25 °C • minimum 55 °C maximum ambient temperature during storage -40 °C • minimum maximum 75 °C number of test cycles for environmental testing according to IEC 60068-2-30 **General Product Approval**



Confirmation







Miscellaneous

General Product Approval EMC	Declaration of Conformity
------------------------------	---------------------------



Miscellaneous







Test Certificates

Marine / Shipping

Miscellaneous











other

Environment

Confirmation

Miscellaneous

Environmental Confirmations

Further information

Siemens has decided to exit the Russian market (see here).

https://press.siemens.com/global/en/pressrelease/siemens-wind-down-russian-business

Siemens is working on the renewal of the current EAC certificates.

Please contact your local Siemens office on the status of validity of the EAC certification if you intend to import or offer to supply these products to an EAC relevant market (other than the sanctioned EAEU member states Russia or Belarus).

Information on the packaging

https://support.industry.siemens.com/cs/ww/en/view/109813875

Information- and Downloadcenter (Catalogs, Brochures,...)

http://www.siemens.com/lowvoltage/catalogs

Industry Mall (Online ordering system)

https://mall.industry.siemens.com/mall/en/en/Catalog/product?mlfb=5SY6206-7

Service&Support (Manuals, Certificates, Characteristics, FAQs,...)

https://support.industry.siemens.com/cs/ww/en/ps/5SY6206-7

Image database (product images, 2D dimension drawings, 3D models, device circuit diagrams, ...)

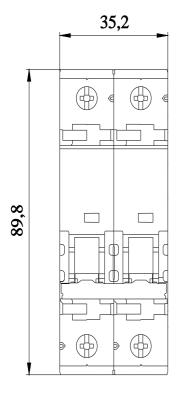
http://www.automation.siemens.com/bilddb/cax_en.aspx?mlfb=5SY6206-7

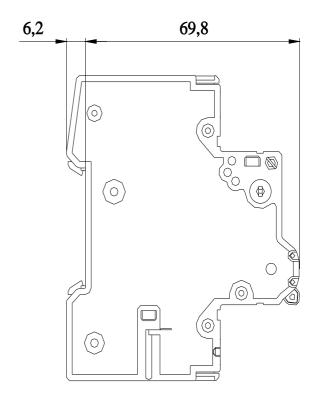
CAx-Online-Generator

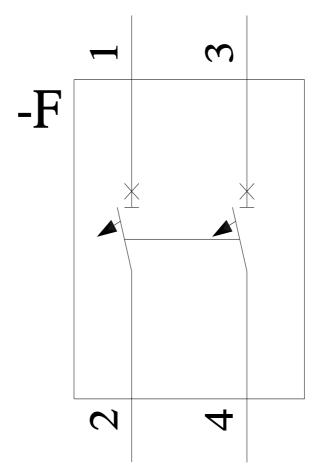
http://www.siemens.com/cax

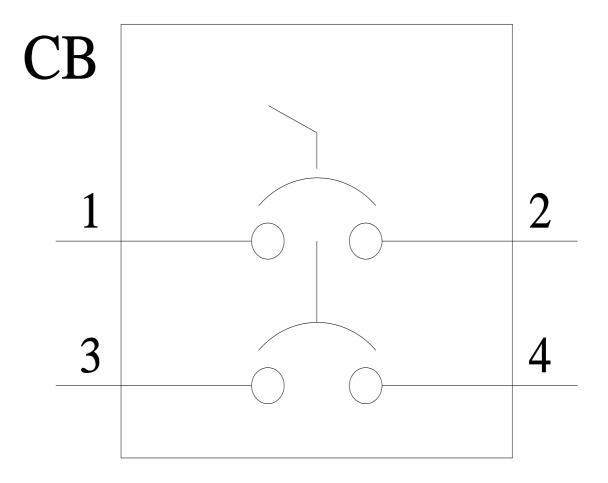
Tender specifications

http://www.siemens.com/specifications









last modified: 2/7/2023 🖸