SIEMENS

Data sheet 3RV1011-1EA15



Circuit breaker size S00 for motor protection, CLASS 10 A-release 2.8...4 A N release 52 A Screw terminal Standard switching capacity with transverse auxiliary switch 1 NO+1 NC $\,$

product brand name	SIRIUS
product designation	Circuit breaker
design of the product	For motor protection
product type designation	3RV1
General technical data	
size of the circuit-breaker	S00
size of contactor can be combined company-specific	S00
product extension auxiliary switch	Yes
power loss [W] for rated value of the current	
 at AC in hot operating state 	7.25 W
 at AC in hot operating state per pole 	2.4 W
insulation voltage with degree of pollution 3 at AC rated value	690 V
surge voltage resistance rated value	6 kV
mechanical service life (operating cycles)	
 of the main contacts typical 	100 000
 of auxiliary contacts typical 	100 000
electrical endurance (operating cycles) typical	100 000
reference code according to IEC 81346-2	Q
Substance Prohibitance (Date)	01/01/2013
Ambient conditions	
installation altitude at height above sea level maximum	2 000 m
ambient temperature	
during operation	-20 +60 °C
during storage	-50 +80 °C
 during transport 	-50 +80 °C
relative humidity during operation	10 95 %
Main circuit	
number of poles for main current circuit	3
adjustable current response value current of the current-dependent overload release	2.8 4 A
operating voltage	
rated value	20 690 V
 at AC-3 rated value maximum 	690 V
 at AC-3e rated value maximum 	690 V
operating frequency rated value	50 60 Hz
operational current rated value	4 A
operational current	
 at AC-3 at 400 V rated value 	4 A
 at AC-3e at 400 V rated value 	4 A
operating power	
• at AC-3	

— at 230 V rated value	0.8 kW
— at 400 V rated value	1.5 kW
— at 500 V rated value	2.2 kW
— at 690 V rated value	3 kW
• at AC-3e	
— at 230 V rated value	0.8 kW
— at 400 V rated value	1.5 kW
— at 500 V rated value	2.2 kW
— at 690 V rated value	3 kW
operating frequency	
at AC-3 maximum	15 1/h
• at AC-3e maximum	15 1/h
Auxiliary circuit	
design of the auxiliary switch	transverse
number of NC contacts for auxiliary contacts	1
• note	1
number of NO contacts for auxiliary contacts	1
• note	1
number of CO contacts for auxiliary contacts	0
operational current of auxiliary contacts at AC-15	
• at 24 V	2 A
• at 110 V	2 A
• at 120 V	2 A
• at 125 V	2 A
• at 230 V	0.5 A
operational current of auxiliary contacts at DC-13	
• at 24 V	1 A
• at 60 V	0.15 A
Protective and monitoring functions	
product function	
ground fault detection	No
phase failure detection	Yes
trip class	CLASS 10
design of the overload release	thermal
maximum short-circuit current breaking capacity (Icu)	UNITIM
• at AC at 240 V rated value	100 kA
• at AC at 400 V rated value	100 kA
at AC at 500 V rated value	3 kA
at AC at 690 V rated value	2 kA
operating short-circuit current breaking capacity (Ics)	
at AC	
at AC • at 240 V rated value	100 kA
	100 kA 100 kA
• at 240 V rated value	
 at 240 V rated value at 400 V rated value at 500 V rated value at 690 V rated value 	100 kA
 at 240 V rated value at 400 V rated value at 500 V rated value at 690 V rated value response value current of instantaneous short-circuit trip 	100 kA 3 kA
 at 240 V rated value at 400 V rated value at 500 V rated value at 690 V rated value response value current of instantaneous short-circuit trip unit 	100 kA 3 kA 2 kA
 at 240 V rated value at 400 V rated value at 500 V rated value at 690 V rated value response value current of instantaneous short-circuit trip unit UL/CSA ratings	100 kA 3 kA 2 kA
 at 240 V rated value at 400 V rated value at 500 V rated value at 690 V rated value response value current of instantaneous short-circuit trip unit UL/CSA ratings full-load current (FLA) for 3-phase AC motor 	100 kA 3 kA 2 kA 52 A
 at 240 V rated value at 400 V rated value at 500 V rated value at 690 V rated value response value current of instantaneous short-circuit trip unit UL/CSA ratings full-load current (FLA) for 3-phase AC motor at 480 V rated value 	100 kA 3 kA 2 kA 52 A
 at 240 V rated value at 400 V rated value at 500 V rated value at 690 V rated value response value current of instantaneous short-circuit trip unit UL/CSA ratings full-load current (FLA) for 3-phase AC motor at 480 V rated value at 600 V rated value 	100 kA 3 kA 2 kA 52 A
 at 240 V rated value at 400 V rated value at 500 V rated value at 690 V rated value response value current of instantaneous short-circuit trip unit UL/CSA ratings full-load current (FLA) for 3-phase AC motor at 480 V rated value at 600 V rated value yielded mechanical performance [hp] 	100 kA 3 kA 2 kA 52 A
 at 240 V rated value at 400 V rated value at 500 V rated value at 690 V rated value response value current of instantaneous short-circuit trip unit UL/CSA ratings full-load current (FLA) for 3-phase AC motor at 480 V rated value at 600 V rated value yielded mechanical performance [hp] for single-phase AC motor 	100 kA 3 kA 2 kA 52 A
 at 240 V rated value at 400 V rated value at 500 V rated value at 690 V rated value response value current of instantaneous short-circuit trip unit UL/CSA ratings full-load current (FLA) for 3-phase AC motor at 480 V rated value at 600 V rated value yielded mechanical performance [hp] for single-phase AC motor at 110/120 V rated value 	100 kA 3 kA 2 kA 52 A 4 A 4 A
 at 240 V rated value at 400 V rated value at 500 V rated value at 690 V rated value response value current of instantaneous short-circuit trip unit UL/CSA ratings full-load current (FLA) for 3-phase AC motor at 480 V rated value at 600 V rated value yielded mechanical performance [hp] for single-phase AC motor at 110/120 V rated value at 230 V rated value 	100 kA 3 kA 2 kA 52 A
 at 240 V rated value at 400 V rated value at 500 V rated value at 690 V rated value response value current of instantaneous short-circuit trip unit UL/CSA ratings full-load current (FLA) for 3-phase AC motor at 480 V rated value at 600 V rated value yielded mechanical performance [hp] for single-phase AC motor at 110/120 V rated value at 230 V rated value for 3-phase AC motor 	100 kA 3 kA 2 kA 52 A 4 A 4 A 0.13 hp 0.33 hp
 at 240 V rated value at 400 V rated value at 500 V rated value at 690 V rated value response value current of instantaneous short-circuit trip unit UL/CSA ratings full-load current (FLA) for 3-phase AC motor at 480 V rated value at 600 V rated value yielded mechanical performance [hp] for single-phase AC motor at 110/120 V rated value at 230 V rated value for 3-phase AC motor at 200/208 V rated value 	100 kA 3 kA 2 kA 52 A 4 A 4 A 4 A 0.13 hp 0.33 hp
 at 240 V rated value at 400 V rated value at 500 V rated value at 690 V rated value response value current of instantaneous short-circuit trip unit UL/CSA ratings full-load current (FLA) for 3-phase AC motor at 480 V rated value at 600 V rated value yielded mechanical performance [hp] for single-phase AC motor at 110/120 V rated value at 230 V rated value for 3-phase AC motor at 200/208 V rated value at 200/230 V rated value at 220/230 V rated value 	100 kA 3 kA 2 kA 52 A 4 A 4 A 0.13 hp 0.33 hp 0.8 hp 0.75 hp
 at 240 V rated value at 400 V rated value at 500 V rated value at 690 V rated value response value current of instantaneous short-circuit trip unit UL/CSA ratings full-load current (FLA) for 3-phase AC motor at 480 V rated value at 600 V rated value yielded mechanical performance [hp] for single-phase AC motor at 110/120 V rated value at 230 V rated value for 3-phase AC motor at 200/208 V rated value at 220/230 V rated value at 460/480 V rated value 	100 kA 3 kA 2 kA 52 A 4 A 4 A 0.13 hp 0.33 hp 0.8 hp 0.75 hp 2 hp
 at 240 V rated value at 400 V rated value at 500 V rated value at 690 V rated value response value current of instantaneous short-circuit trip unit UL/CSA ratings full-load current (FLA) for 3-phase AC motor at 480 V rated value at 600 V rated value yielded mechanical performance [hp] for single-phase AC motor at 110/120 V rated value at 230 V rated value for 3-phase AC motor at 200/208 V rated value at 200/230 V rated value at 460/480 V rated value at 575/600 V rated value 	100 kA 3 kA 2 kA 52 A 4 A 4 A 0.13 hp 0.33 hp 0.8 hp 0.75 hp 2 hp 3 hp
 at 240 V rated value at 400 V rated value at 500 V rated value at 690 V rated value response value current of instantaneous short-circuit trip unit UL/CSA ratings full-load current (FLA) for 3-phase AC motor at 480 V rated value at 600 V rated value yielded mechanical performance [hp] for single-phase AC motor at 110/120 V rated value at 230 V rated value for 3-phase AC motor at 200/208 V rated value at 200/230 V rated value at 460/480 V rated value at 575/600 V rated value contact rating of auxiliary contacts according to UL 	100 kA 3 kA 2 kA 52 A 4 A 4 A 0.13 hp 0.33 hp 0.8 hp 0.75 hp 2 hp
 at 240 V rated value at 400 V rated value at 500 V rated value at 690 V rated value response value current of instantaneous short-circuit trip unit UL/CSA ratings full-load current (FLA) for 3-phase AC motor at 480 V rated value at 600 V rated value yielded mechanical performance [hp] for single-phase AC motor at 110/120 V rated value at 230 V rated value for 3-phase AC motor at 200/208 V rated value at 200/230 V rated value at 460/480 V rated value at 575/600 V rated value contact rating of auxiliary contacts according to UL Short-circuit protection 	100 kA 3 kA 2 kA 52 A 4 A 4 A 0.13 hp 0.33 hp 0.8 hp 0.75 hp 2 hp 3 hp
 at 240 V rated value at 400 V rated value at 500 V rated value at 690 V rated value response value current of instantaneous short-circuit trip unit UL/CSA ratings full-load current (FLA) for 3-phase AC motor at 480 V rated value at 600 V rated value yielded mechanical performance [hp] for single-phase AC motor at 110/120 V rated value at 230 V rated value for 3-phase AC motor at 200/208 V rated value at 200/230 V rated value at 460/480 V rated value at 575/600 V rated value contact rating of auxiliary contacts according to UL 	100 kA 3 kA 2 kA 52 A 4 A 4 A 0.13 hp 0.33 hp 0.8 hp 0.75 hp 2 hp 3 hp

design of the short-circuit trip magnetic design of the fuse link • for short-circuit protection of the auxiliary switch fuse gG: 10 A, miniature circuit breaker C 6 A (short-circuit current lk < design of the fuse link for IT network for short-circuit protection of the main circuit • at 240 V none required • at 400 V gL/gG 40 A • at 500 V gL/gG 35 A • at 690 V gL/gG 35 A Installation/ mounting/ dimensions mounting position fastening method screw and snap-on mounting onto 35 mm DIN rail according to DIN EN 60715 height 90 mm width 45 mm depth 75 mm required spacing • for grounded parts at 400 V 20 mm downwards - upwards 20 mm at the side 9 mm • for live parts at 400 V 20 mm - downwards 20 mm - upwards - at the side 9 mm • for grounded parts at 500 V 20 mm - downwards - upwards 20 mm 9 mm - at the side • for live parts at 500 V 20 mm - downwards 20 mm - upwards 9 mm - at the side • for grounded parts at 690 V 20 mm - downwards - upwards 20 mm - backwards 0 mm - at the side 9 mm — forwards 0 mm • for live parts at 690 V 20 mm downwards upwards 20 mm - backwards 0 mm - at the side 9 mm - forwards 0 mm**Connections/ Terminals** type of electrical connection • for main current circuit screw-type terminals • for auxiliary and control circuit screw-type terminals arrangement of electrical connectors for main current Top and bottom type of connectable conductor cross-sections • for main contacts - solid or stranded 2x (0,5 ... 1,5 mm²), 2x (0,75 ... 2,5 mm²), 2x (1 ... 4 mm²) - finely stranded with core end processing 2x (0.5 ... 1.5 mm²), 2x (0.75 ... 2.5 mm²) type of connectable conductor cross-sections for auxiliary contacts - solid or stranded 2x (0.5 ... 1.5 mm²), 2x (0.75 ... 2.5 mm²) tightening torque 0.8 ... 1.2 N·m • for main contacts with screw-type terminals 0.8 ... 1.2 N·m • for auxiliary contacts with screw-type terminals size of the screwdriver tip Pozidriv size 2 design of the thread of the connection screw

 for main contacts 	M3
 of the auxiliary and control contacts 	M3
Safety related data	
B10 value	
 with high demand rate according to SN 31920 	5 000
proportion of dangerous failures	
 with low demand rate according to SN 31920 	50 %
 with high demand rate according to SN 31920 	50 %
failure rate [FIT]	
 with low demand rate according to SN 31920 	50 FIT
protection class IP on the front according to IEC 60529	IP20
touch protection on the front according to IEC 60529	finger-safe, for vertical contact from the front
display version for switching status	Rocker switch

Certificates/ approvals

General Product Approval

For use in hazardous locations

Confirmation











Declaration of Conformity

Test Certificates

Marine / Shipping





Special Test Certific-<u>ate</u>

Type Test Certificates/Test Report





Marine / Shipping













Confirmation

other

other

Railway

Miscellaneous



Special Test Certificate

Further information

Siemens has decided to exit the Russian market (see here).

https://press.siemens.com/global/en/pressrelease/siemens-wind-down-russian-business

Siemens is working on the renewal of the current EAC certificates.

Please contact your local Siemens office on the status of validity of the EAC certification if you intend to import or offer to supply these products to an EAC relevant market (other than the sanctioned EAEU member states Russia or Belarus).

Information on the packaging

https://support.industry.siemens.com/cs/ww/en/view/109813875

Information- and Downloadcenter (Catalogs, Brochures,...)

https://www.siemens.com/ic10

Industry Mall (Online ordering system)

https://mall.industry.siemens.com/mall/en/en/Catalog/product?mlfb=3RV1011-1EA15

Cax online generator

 $\underline{http://support.automation.siemens.com/WW/CAXorder/default.aspx?lang=en\&mlfb=3RV1011-1EA15}$

Service&Support (Manuals, Certificates, Characteristics, FAQs,...)

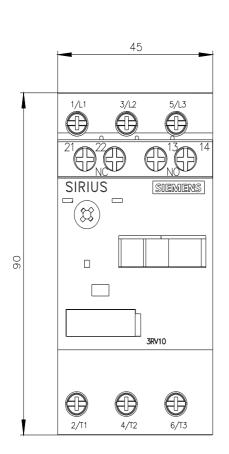
https://support.industry.siemens.com/cs/ww/en/ps/3RV1011-1EA15

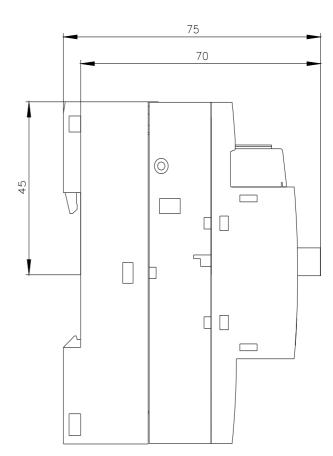
Image database (product images, 2D dimension drawings, 3D models, device circuit diagrams, EPLAN macros, ...)

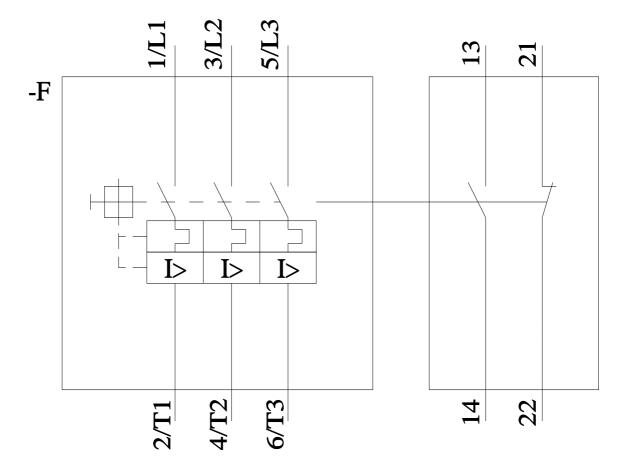
http://www.automation.siemens.com/bilddb/cax_de.aspx?mlfb=3RV1011-1EA15&lang=en

Characteristic: Tripping characteristics, I²t, Let-through current https://support.industry.siemens.com/cs/ww/en/ps/3RV1011-1EA15/char

Further characteristics (e.g. electrical endurance, switching frequency)
http://www.automation.siemens.com/bilddb/index.aspx?view=Search&mlfb=3RV1011-1EA15&objecttype=14&gridview=view1







last modified: 11/21/2022 🖸