# **Vacuum Flow**

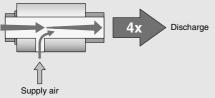
# **ZH**□-□□-X185, X341 Series

By supplying compressed air,

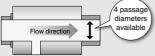
# Large blow and vacuum flow rate available

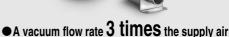


A discharge flow rate 4 times the supply air can be generated. Contributes to reduction in flow consumption if discharge requires flow rate.



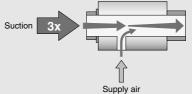
 Large passage diameter available for suction of machining chips, particles, etc.





RoHS

A suction flow rate 3 times the supply air can be generated. Contributes to reduction in flow consumption if suction requires flow rate.

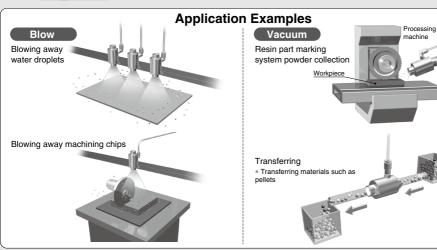


# New Body material is selectable.

(Aluminum alloy, Stainless steel)

- Dust bag available
- Mounting bracket available
- Maintenance free

No regular motor maintenance is necessary compared with an electric blower.



<sup>\*</sup> SMC does not guarantee the entire system. Please think the system shown above as an example. A workpiece that is harder than the body material may damage to the inside of the body, causing the performance to lower. The compatibility should be judged by the customer before adopting the product.

### How to Order



SP

ZCUK

AMJ

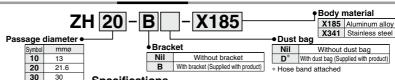
AFJ

AMV

ZH -X185

Related

Products



# **⚠** Warning

1. Because suctioned matter is elected together with exhaust, do not direct an exhaust port at a person or equipment.

40 42

2. Do not use in an atmosphere having corrosive gases. chemicals, sea water, water steam, or where there is direct contact with any of these.

⚠Refer to back page 50 for Safety Instructions and pages 49 to 51 for Vacuum Equipment Precautions.

### **Specifications**

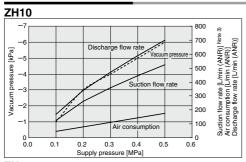
Model	ZH10	ZH20	ZH30	ZH40
Seal material	NBR			
Bracket material	Steel			
Hose band material	Stainless steel			
Dust bag material	Polyester			
Dust bag filtration [µm]	10			
Passage diameter [mm]	ø13	ø21.6	ø30	ø42
C [dm3/(s-bar)] (Effective area [mm2])Note 1)	0.49 (2.46)	1.04 (5.19)	1.97 (9.86)	3.69 (18.47)
Fluid	Air			
Supply pressure range [MPa]	0 to 0.7			
Ambient and fluid temperatures [°C]	-5 to 80 (with no freezing or condensation)			
Bracket assembly	ZH-BK1-10-A	ZH-BK1-20-A	ZH-BK1-30-A	ZH-BK1-40-A
Dust bag assembly	ZH-DB1-10-A	ZH-DB1-20-A	ZH-DB1-30-A	ZH-DB1-40-A

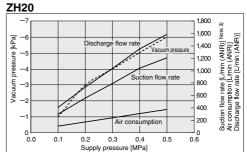
Note 1) The C value as well as the effective area is a theoretical value

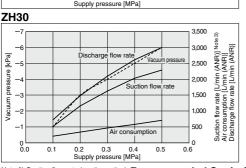
### Weight

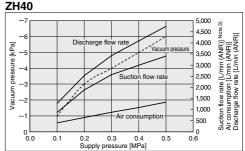
Model/Body material	Weight [g]Note 2)						
ZH	92 (101)	417 (436)	929 (990)	1847 (1966)			
ZH□-□□-X341 [Stainless steel]	271 (280)	1230 (1250)	2740 (2800)	5440 (5560)			
Note 2) ( ): Weight including the bracket							

### **Exhaust Characteristics**









value

Note 4) The above characteristics are when the discharge outlet is under atmospheric pressure.

Note 5) Back pressure increase should be avoided if you mount a filter or some devices to catch the suctioned particles on the suction outlet side of this product

# Note 3) Suction flow rate is a theoretical Recommended Sonic Conductance and Solenoid Valves (Reference)

	Model	ZH10-□□	ZH20-□□	ZH30-□□	ZH40-□□
	C [dm <sup>2</sup> /(s-bar)] Note 6)	1.48 or more	3.12 or more	5.92 or more	11.08 or more
е	Solenoid valve (Reference)	VQZ200	VP300	VP500	VP700
.		Sonic conductance C [dm³/(s-bar)]: 1.7	Sonic conductance C [dm³/(s·bar)]: 4.2	Sonic conductance C [dm³/(s·bar)]: 8.9	Sonic conductance C [dm³/(s-bar)]: 15.3

Note 6) This is the total recommended value for all devices on the upstream side including the piping to the valve and vacuum flow

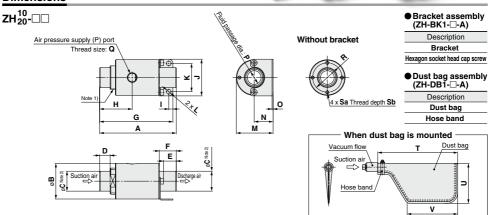
# **ZH**□-□□-**X185**, **X341** Series

(mm)

٧

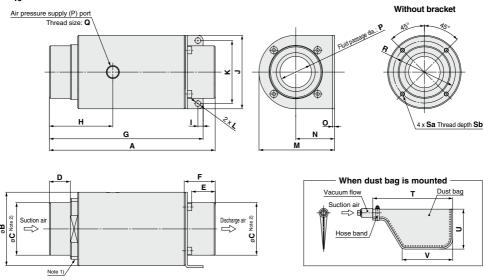
Sb T

## **Dimensions**



Ε G М N Р Q R Sa U ٧ øΒ øC D F н Κ Т ZH10-73 34 19 10 12.2 16.2 69.8 31 35 27 35 18 13 Rc1/8 28 M3 x 0.5 5 300 150 190 4.5 ZH20-□□ 119.5 55 15 18.5 23.5 48 56 48 56.5 29 21.6 Rc1/4 44 M4 x 0.7 200 32 111 8 250





N

Q R

G

the characteristics of the suction flow and discharge flow may change according to hose length.

the discharge port. The use of commercially available hose bands to secure the hoses will ensure more reliable hose connections. Please note that

Model

øB øC D